

ESG Report TOP ESG Information SDGs and Neighborhood Creation

Management's Commitment ESG at the Mitsui Fudosan Group Regarding the Disclosure of our ESG Report The Mitsui Fudosan Group: A History of Value Creation

Environment Society Governance Overnance Special Reports

日本語

English >

Environmental Initiatives Policy

# | Environmental Initiatives Policy

Guided by its Group Environmental Policy, the Mitsui Fudosan Group engages in the three core environmental activities of load reduction (reducing the impact of its products and services on the environment), quality improvement (enhancing safety, security, and comfort while ensuring sustainability), and cooperation (collaborating and cooperating with various stakeholders) in an integrated manner.

## The Group Environmental Policy (Established November 1, 2001; Revised April 1, 2018)

## **Environmental Principles**

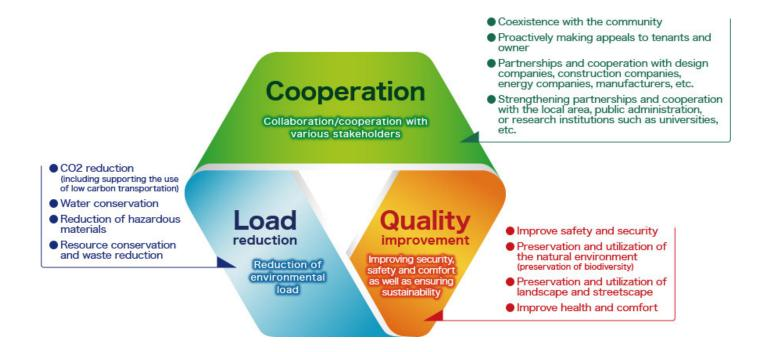
We at Mitsui Fudosan are committed to social and economic development as well as global environmental preservation under the principles of coexisting in harmony with society, linking diverse values, and achieving a sustainable society represented by our & corporate logo. Under the principles of the & logo, &\*EARTH\* represents our Group Vision. &\*EARTH\* symbolizes our recognition that urban development is interlinked with the planet and our aim of a society that enriches both people and the planet.

Contributing to the building of a society that realizes the sustainable development of human life is our corporate mission, and we consider this an important business challenge directly related to increasing corporate value. Positioning the promotion of business while addressing collaboration and cooperation with the community, reduction of environmental burden and improvement of security, safety, and comfort as vital to harmonious coexistence with the environment, we endeavor to create urban environments of enrichment and comfort and contribute to the global environment.

## **Environmental Policy**

- 1. We aim to take countermeasures against global warming and create a recycling society by striving to improve environmental efficiency, reduce environmental burden, conserve energy/resources, reduce waste materials and prevent pollution.
- 2. We aim to both reduce environmental burden and improve security, safety, and comfort with widespread and comprehensive promotion of water and biodiversity conservation and introduction of diversified and independent energy sources, in addition to low carbon.
- 3. In collaboration and cooperation with all of society including our customers, local communities, and the government, we proactively address harmonious coexistence with the environment, build a society that realizes sustainable development, and implement highly effective environmental measures.
- 4. We will expand environment-conscious urban development such as smart cities both at home and abroad and aim to be an environmentally advanced company that plays a leading role in the future of urban development.
- 5. In addition to adhering to environment-related laws and regulations, we will establish our own standards as necessary and promote harmonious coexistence with the environment.
- 6. Through environmental training and awareness-enhancing activities, we ensure that all Mitsui Fudosan Group employees have a solid understanding of our Environmental Policy and increase their environmental awareness.

7. We provide full public disclosure of necessary information relating to such matters as our environmental initiatives, and promote open communication with society at large through promotional activities.



Environmental Management System

Privacy Policy

Basic Policy on Specific Personal Information

Concerning Protection of Personal Information

Concerning Cookies and Access Logs

Usage Notice

© 2020 Mitsui Fudosan Co., Ltd.



日本語 ▶ English ▶

ESG Report TOP

ESG Information

SDGs and Neighborhood Creation

Management's Commitment

Esg at the Mitsui Fudosan Group: A History of Value Creation

Environment

Society

Governance

Third-party Verification

The Mitsui Fudosan Group and SDGs

List View of ESG Information

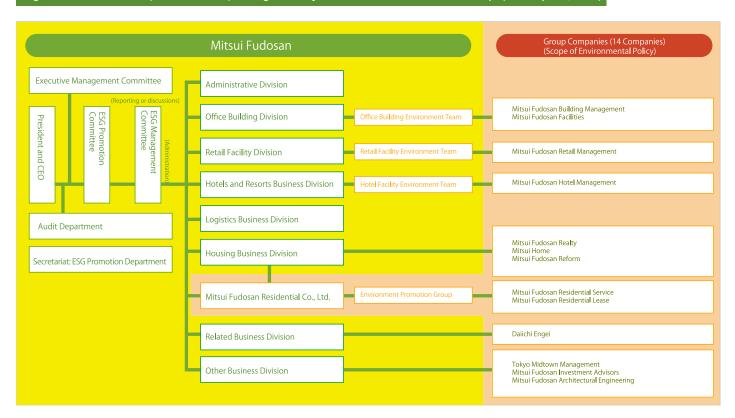
List View of ESG Information




# Environmental Management System

Mitsui Fudosan has established an ESG Management Committee (headed by the Officer in Charge of ESG) subordinate to the ESG Promotion Committee (headed by the Representative Director, President and CEO), established fiscal year targets for each business division in accordance with the Group Environmental Policy, and is carrying out tasks such as progress management. Priority issues in these tasks are reported to the Board of Directors, and environmental initiatives are carried out in a planned fashion alongside Group companies subject to environmental policies. As of April 1, 2019, there are 14 Group companies that fall within the scope of the environmental policy.

Organization of the ESG (Environmental) Management System of the Mitsui Fudosan Group (as of April 1, 2019)



Note: Mitsui Home, Mitsui Fudosan Facilities, Mitsui Fudosan Retail Management, Mitsui Fudosan Hotel Management, and Tokyo Midtown Management promote environmental conservation activities by establishing their own environmental policies based on the Group Environmental Policy. These companies also conduct their own social and environmental reporting.





Privacy Policy

Basic Policy on Specific Personal Information

Concerning Protection of Personal Information

Concerning Cookies and Access Logs

Usage Notice

© 2020 Mitsui Fudosan Co., Ltd.



日本語 English > **ESG Report** Environment Water **ESG Report TOP ESG** Information SDGs and Neighborhood Creation

Governance

ESG Report

Society

Special Reports

# Water

# **Policy**

Environment

Based on our Group Environmental Policy, we develop buildings and create neighborhoods that help preserve the water environment through measures like effective utilization of water and replenishment of subterranean aquifers. We also preserve water resources through water conservation and effective use of water resources together with our business partners, tenant companies and stores, and customers.

# Goals

We shall strive to reduce clean water and industrial water usage per base unit (of floor area) from the previous fiscal year through measures such as installing water-saving equipment in our newly constructed buildings or switching to such equipment when renovating existing buildings.

## **Progress in Achieving Goals**

Clean water and industrial water usage per base unit (of floor area) in fiscal 2018 was 0.848 m<sup>3</sup>/m<sup>2</sup> per year, a 6.7% increase over the previous fiscal year (0.795 m<sup>3</sup>/m<sup>2</sup>per year).

(For details on clean water and industrial water usage per base unit [of floor area], please see "Water Usage.")

# Major Initiatives

## **Water Conservation**

At our office buildings and retail facilities, the Mitsui Fudosan Group installs water-saving equipment in newly constructed buildings. We have also been switching to water-saving equipment in existing buildings when they are renovated, and are making efforts to conserve water during routine building management and operations together with our business partners, tenants, stores, and customers.

## **Adoption of Water-Saving Equipment**

At Tokyo Midtown (Minato-ku, Tokyo), we are saving water by installing water-saving sanitary equipment, automatic faucets and similar facilities.

Large-scale renovation took place at MITSUI OUTLET PARK JAZZ DREAM NAGASHIMA (Kuwana City, Mie), and in the extended area we installed 49 ultra- water-saving toilets (flush volume 5.5 liters).

The built-for-sale and rental condominiums and built-for-sale detached housing which Mitsui Fudosan Residential sell use water-saving toilets and bathing room shower heads with a water stop button.

# **Use of Rainwater and Grey Water**

Mitsui Fudosan aims to effectively use water resources by taking advantage of rainwater and grey water (processed wastewater) at its office buildings, retail facilities and built-for-sale condominium buildings.

## Use of Rainwater and Grey Water at Tokyo Midtown Hibiya

At Tokyo Midtown Hibiya (Chiyoda-ku, Tokyo), we are planning to collect rainwater and drainage water from air-conditioners in a rainwater utilization tank (water storage capacity approximately 400m³), and after treatment use as general service water for toilet flushing and similar purposes. The plan also calls for grey water, obtained by treating kitchen wastewater, miscellaneous wastewater, and cooling tower blowdown water, to be used as general service water in the same way.

\*Drainage water: Excess wastewater from humidifiers of air-conditioners, and water cooled and condensed on cooling pipes.

## Letting Rainfall Reach the Ground and Preventing Rainfall Runoff

In our office buildings and retail facilities, we direct rainwater underground by utilizing water-permeable paving for parking lots, walkways, onsite roads, and external sections of the building. We also aim to preserve the water environment and prevent flooding with temporary storage tanks and flow adjustment ponds to prevent rainwater runoff in large volumes.

# Water Usage

- \*1 Total water usage: The total of clean water, industrial water, and grey water usage.
- \*2 Clean water and industrial water usage: Clean water and industrial water usage includes well water usage.
- \*3 Amount of grey water usage: Amount of grey water usage is the total of kitchen and miscellaneous wastewater, some rain and other water processed, and recycled water purchased from the outside.

# Trends in the Amount of Water Usage

⇒ Please see here (Third-party verification) for data on water usage.

# **Trends in Clean Water and Industrial Water Consumption**



# **Scope of Data Calculation**

The scope of data calculation for water usage encompasses, in principle, facilities for which disclosure is required under the Act on the Rational Use of Energy. However, some facilities are excluded.

# **Scope of Data Calculation (Water Usage)**

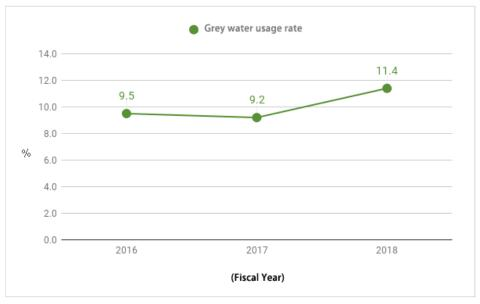
Business Division	Туре		Fiscal year	
Dusiness Division	.ypc		2017	2018
Overall	No. of target facilities (facilities)	137	139	139
Overali	Total floor area (m <sup>2</sup> )	5,599,861	5,938,901	6,379,120
Office building	No. of target facilities (facilities)	75	76	70
Office buildings	Total floor area (m <sup>2</sup> )	2,462,672	2,648,216	2,886,933
Retail facilities	No. of target facilities (facilities)	43	43	46
Retail facilities	Total floor area (m <sup>2</sup> )	2,851,201	2,864,433	2,973,917
Hatala	No. of target facilities (facilities)	12	12	14
Hotels	Total floor area (m <sup>2</sup> )	151,626	150,619	158,761
Louistina	No. of target facilities (facilities)	3	3	3
Logistics	Total floor area (m <sup>2</sup> )	124,225	265,059	300,630
	No. of target facilities (facilities)	4	5	6
Other	Total floor area (m <sup>2</sup> )	10,138	10,574	58,879

#### Note

- 1. Office buildings include Tokyo Midtown (Roppongi) and Kashiwa-no-ha Smart City Gate Square shops and the office building KOIL.
- 2. Resort hotels are included in the scope for hotels.
- 3. Facilities under the control of the General Administration Department as well as each branch have been included in Other.
- 4. Water usage in offices is included.

# Water Recycling Ratio

# Trends in Water Recycling Rate (Grey Water Usage Rate)



## Note:

- 1. Grey water usage rate = Amount of grey water consumption/Amount of water usage x 100
- 2. Scope of Data Calculation is the same as for "Water Usage."



Environmental Pollution and Resources



ESG Report TOP

ESG Information

SDGs and Neighborhood Creation

Management's Commitment

Environment

Society

日本語

English >

Environmental Pollution and Resources

# **Policy**

## **Environmental Pollution**

Based on our Group Environmental Policy, we prevent environmental pollution by observing laws, regulations, and ordinances relating to air pollution, water pollution, soil contamination, and hazardous materials, and we work hard to curb emissions of pollutants and contaminants that are not subject to regulation by laws, regulations, and ordinances. In addition, we take hazardous materials into consideration when acquiring land as well as in the building design stage. We also ensure appropriate management and disposal, and thereby prevent impacts due to hazardous materials on the environment or building users.

# Resources and Waste

Based on our Group Environmental Policy, we aim to create a recycling society by working, together with our business partners, tenant companies and stores, and customers, to conserve resources and reduce waste. At the same time, we will prevent impacts on the environment due to waste through appropriate disposal of any waste that cannot be reused or recycled.

## Goals

# **Environmental Pollution**

- At facilities managed and operated by the Mitsui Fudosan Group that are subject to regulation\* based on laws, regulations, and ordinances
  relating to air or water pollution, our goals shall be to take appropriate measures based on laws, regulations, and ordinances, comply with
  regulatory values, and reach even more stringent values.
- Our goals shall be to take appropriate measures based on laws, regulations, and ordinances relating to soil contamination, and prevent, as
  much as possible, soil contamination and dispersal.
- Our goals shall be to take proper measures based on laws, regulations, and ordinances relating to chlorofluorocarbons and asbestos, and
  prevent, as much as possible, adverse impacts on the environment due to these hazardous materials.

subject to regulation\*: Scale and other characteristics of facilities subject to regulation are outlined in laws, regulations, or ordinances of local authorities.

## **Progress in Achieving Goals**

- In fiscal 2018, there were no violations of emissions standards or other requirements based on laws, regulations, and ordinances relating to air pollution and water pollution.
- In fiscal 2018, proper measures were taken based on laws, regulations, and ordinances relating to soil contamination, and there were no violations.

 In fiscal 2018, proper handling was carried out based on laws, regulations, and ordinances relating to chlorofluorocarbons and asbestos, and there were no violations.

# Resources and Waste

- · We shall promote the 3Rs (reduce, reuse, recycle) and work to reduce general and industrial waste emissions per base unit.
- · We shall appropriately dispose of wastes based on laws, regulations, and ordinances relating to waste disposal.

## **Progress in Achieving Goals**

- General waste emissions per base unit (of floor area) in fiscal 2018 were 0.0060 tons/m<sup>2</sup> per year, for a 3.2% decrease over the previous year. Industrial waste emissions per base unit (of floor area) were 0.0016 tons/m<sup>2</sup> per year, indicating little change from the previous year. (For details on emissions of general waste and industrial waste per base unit of floor area, please see "Waste Emissions.")
- Wastes were appropriately disposed of based on laws, regulations, and ordinances relating to waste disposal, and there were no violations.

# **Major Initiatives**

## **Prevention of Air Pollution**

## Measures to Address Exhaust Gas at Facilities Producing Soot and Smoke

Boilers, cogeneration systems, and other soot and smoke producing facilities larger than a certain size and installed at office buildings, retail facilities, hotels, large-scale logistics facilities, and other properties managed and operated by the Mitsui Fudosan Group, are subject to regulation under laws, regulations, and ordinances relating to air pollution. At these regulated soot and smoke producing facilities, we have installed exhaust gas treatment equipment, and we are working to prevent air pollution by curbing emission of air pollutants such as nitrogen oxides and sulfur oxides.

## Measures to Address Exhaust Gas at Mitsui Repark Parking Lots

At the Mitsui Repark pay-by-the-hour parking lots of Mitsui Fudosan Realty, we are working to reduce the in-lot effects of automobile exhaust gas by installing exhaust gas panels on the perimeter.

At Mitsui Repark's Enkobashi-cho No. 3 Parking Lot in Hiroshima, exhaust gas panels with photocatalytic filters were installed. When light such as sunlight strikes these panels, a powerful oxidizing effect is produced, and this enables removal of organic compounds and other hazardous materials which come into contact with the panel.





Mitsui Repark's Enkobashi-cho No. 3 Parking Lot in Hiroshima

Exhaust gas panel with photocatalytic filter installed at Mitsui Repark's Enkobashi-cho No. 3 Parking Lot in Hiroshima

# **Prevention of Water Pollution**

## Wastewater Treatment at Office Buildings, Retail Facilities, and Hotels/Resorts

Restaurants above a certain size in office buildings and retail facilities, as well as hotels and resort facilities managed and operated by the Mitsui Fudosan Group are subject to regulation under laws, regulations, and ordinances relating to water pollution.

At these regulated facilities, we install wastewater treatment equipment, and discharge wastewater into sewage systems, rivers, the ocean, or other public waters only after treatment that ensures it meets regulatory standards.

## **Lowering Environmental Impact of Cleaning Solutions**

Mitsui Fudosan Facilities has been using to eco-chemicals with low environmental impact based on its own standards, with the exception of chemicals designated by its customers, for cleaning solutions (toilet cleaner, floor and general-purpose cleaner, wax, and removers). As of the end of March 2019, the usage rate of eco-chemicals has risen to more than 90%.

Mitsui Fudosan Residential Service in principle uses cleaning solutions with low environmental impact based on its own standards for cleaning condominiums, with the exception of some managed properties.

## Mitsui Fudosan Residential Service's Standards for Cleaning Solutions with Low Environmental Impact

Cleaning solutions that satisfy the following conditions:

- More than 60% biodegradable (after 28 days)
- O Chemically neutral
- © Low biochemical oxygen demand (BOD) and chemical oxygen demand (COD)

## Responding Appropriately to Soil Contamination

The Mitsui Fudosan Group complies with relevant laws and regulations for surveying soil history. We also implement soil contamination surveys and take measures to remedy contaminated soil as needed.

## **Reduction of Hazardous Substances**

## **Appropriate Disposal of Chlorofluorocarbons**

When equipment containing chlorofluorocarbons is disposed of at our office buildings, retail facilities and hotels, it is handled in an appropriate manner in accordance with relevant laws and regulations.

## **Responding Appropriately to Asbestos**

In demolition and repair of buildings, retail facilities, condominiums and other structures, we observe laws and regulations relating to asbestos, and take proper measures such as notifying government agencies, and preventing the dispersion of asbestos.

## **Sick Building Countermeasures**

For our office buildings and retail facilities, we have added guidelines for combating sick building symptoms to our eco-specifications (for design, etc.). We make concerted efforts to prevent formaldehyde and other volatile organic compounds (VOCs) from entering our buildings, because they are a cause of sick building syndrome. Mitsui Garden Hotels uses low-formaldehyde building materials\* including building components, adhesives, and paints.

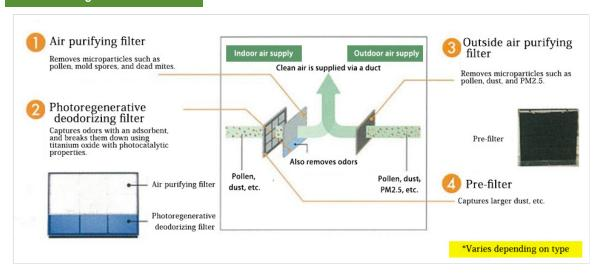
The housing business promotes the use of low-formaldehyde building materials to limit substances that cause sick building syndrome, such as formaldehyde.

\*Low-formaldehyde building materials: Building materials rated by Japanese Industrial Standards (JIS) and Japanese Agricultural Standards (JAS) as having the minimal or second-lowest level of formaldehyde emissions.

## Measures to Address Indoor PM2.5 Pollutants

Mitsui Home offers Smart Breeze, a healthy air-conditioning system for its custom-built detached residences. Smart Breeze is a 24-hour ventilation system, equipped with a high-performance filter that captures particulate matter of around 2.5 µm in size. This prevents infiltration not only of pollen and dust, but also of PM2.5, an air pollutant thought to have effects on health.

## **Overview of High-Performance Filter**



## 3Rs Initiatives

The Mitsui Fudosan Group is working, together with business partners, tenant companies and stores, and customers, to conserve resources and reduce waste through the 3Rs (reduce, reuse, and recycle), while striving to prolong the useful life of its buildings. We also appropriately dispose of wastes.

#### Reduce

To reduce the generation of waste, we make every effort to restrict the use of disposable products, and have introduced a metering system.

## **Metering System at Retail Facilities**

In an attempt to reduce waste from stores, our retail facilities feature a metering system that charges for the volume of waste generated.







Application of stickers

Scale

Taking measurements

## Reuse

The Mitsui Fudosan Group aims to reuse materials instead of throwing them away to conserve resources and reduce waste.

# **&EARTH Clothing Support Project**

Every year since 2008, we have held the &EARTH Clothing Support Project — Bring a Smile to the World with Your Clothes — at retail facilities operated by the Mitsui Fudosan Group.

In this project, unneeded clothing is collected, and then donated to refugees and disaster victims in countries all over the world through the NPO Japan Relief Clothing Center. By promoting reuse of clothing, we contribute to the reduction of waste, and by working collaboratively with NPOs active on the international stage, we also help support people who need assistance due to poverty, natural disasters brought on by climate change, and conflicts.







Reception Packaging Volunteers

## Recycle

In an effort to conserve resources and reduce waste, the Mitsui Fudosan Group promotes the recycling of food waste along with paper, fluorescent light bulbs, and batteries using our proprietary recycling system. We also make every effort to use recycled items.

# **Recycling Food Waste**

At our office buildings and retail properties, working together with restaurants, food waste from restaurants is recycled into fertilizer and feedstock for livestock, or converted into biomass energy (electricity and gas).

# Recycled Food Waste (fiscal 2018)

Category		Office buildings (28)	Retail facilities (28)
Food waste Recycled volume  Recycling ratio		2,321.2 tons/year	6,175.9 tons/year
		1,429.3 tons/year	6,085.8 tons/year
		61.6%	98.3%
Recycling a	applications	Feedstock, power generation	Fertilizer, feedstock, gasification, incineration power generation, carbonization

At the resort hotel HAIMURUBUSHI (Taketomi Town, Yaeyama District, Okinawa Prefecture), we make compost out of coffee grounds from our restaurants, and use this compost to cultivate herbs and vegetables in the hotel gardens. In turn, the herbs and vegetables are served in our restaurants. Other food waste is processed on the premises with a food waste processor that uses microbes.

At TOBA HOTEL INTERNATIONAL (Toba City, Mie), used cooking oil is collected and handed over to an industrial waste disposal company for recycling as fuel. Similarly, NEMU RESORT (Shima City, Mie) has been recycling used cooking oil since fiscal 2005.

# **Recycling of Environmentally Friendly Tile Carpeting**

Used tile carpeting from office buildings managed by the Mitsui Fudosan Group is collected and recycled into environmentally friendly tile carpeting, which is then reused in office buildings in the Tokyo metropolitan area. This recycling system uses environmentally friendly tile carpeting to conserve resources and reduce incineration waste, which in turn helps reduce CO<sub>2</sub> emissions.

# Tile carpeting recycling (fiscal 2018)

Volume of used tile carpeting collected	Carpeting collected: 14,294 m <sup>2</sup>
Volume of environmentally friendly tile carpeting supplied	Carpeting supplied: 42,637 m <sup>2</sup>
Cumulative volume supplied since fiscal 2002	Approx. 1,130,000 m $^2$ (1,090,000 m $^2$ through fiscal 2017 + 40,000 m $^2$ in fiscal 2018)

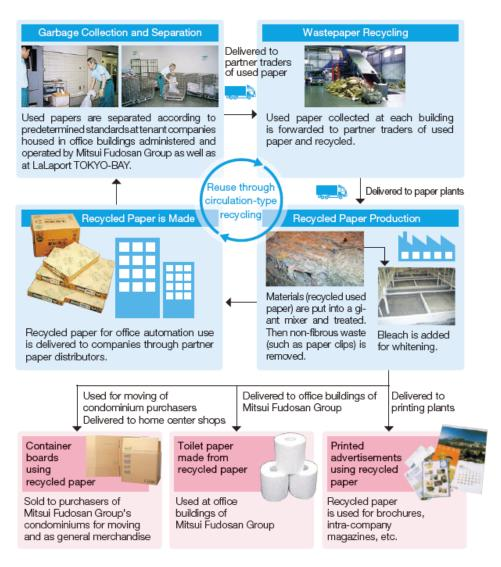
## Wastepaper Recycling Loop System

In collaboration with traders of used paper, paper manufacturers, and paper distributors, the Mitsui Fudosan Group has created a unique recycling loop system for wastepaper, which is collected from office buildings managed by the group in Tokyo, and from LaLaport TOKYO-BAY (Funabashi City, Chiba). The wastepaper is recycled into original recycled office paper and is reused as toilet paper.

# Wastepaper recycling (fiscal 2018)

Volume of wastenaner collected	68 office buildings in Tokyo	Approx. 7,983 tons Total approx. 11,370	
Volume of wastepaper collected	LaLaport TOKYO-BAY	Approx. 3,387 tons	Total approx. 11,570 totis
Recycled paper purchased	Mitsui Fudosan Group's purchase volume	Recycled paper fo	r office use: approx. 196 tons

## **Outline of Wastepaper Recycling Loop System**



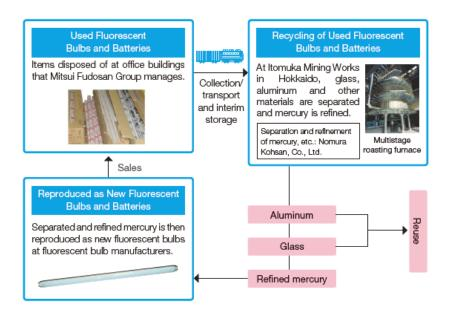
# **Used Fluorescent Bulb and Battery Recycling System**

Mitsui Fudosan has established a recycling system for used fluorescent bulbs and batteries in cooperation with four subcontractors including a recycling company and a transport company. Used fluorescent bulbs and batteries at office buildings managed by the Mitsui Fudosan Group are recycled through this system. Mercury extracted from the collected used fluorescent bulbs and batteries is reused as a raw material for new fluorescent bulbs. Separated aluminum and glass are also reprocessed into recycled aluminum and glass to recycle everything that can be recycled.

## Used fluorescent bulb and battery recycling (fiscal 2018)

Number of buildings covered for collections	Fluorescent bulbs: Total 53 buildings (43 in Tokyo, 10 in Chukyo / Kansai area)  Batteries: Total 52 buildings (42 in Tokyo, 10 in Chukyo / Kansai area)
Collection volume	Fluorescent bulbs: approx. 33.1 tons Batteries: approx. 10.1 tons

## Outline of Used Fluorescent Bulb and Battery Recycling System



## Recycled Office Paper Usage Ratio in Mitsui Fudosan's Offices

In fiscal 2018, about 93% of the business paper used\* was recycled paper in Mitsui Fudosan's offices.

\*Ratio of recycled business paper used: The ratio of recycled paper used for all business paper (weight basis).

# **Recycling Efforts at Tokyo Midtown**

At Tokyo Midtown (Minato-ku, Tokyo), we classify wastes into 21 types, and we are working together with shops and tenants to recycle and appropriately dispose of waste. We have a total of 10 separated garbage storage spaces, by building and application, and appropriately store and manage waste until it is carried away from the site. In addition, we are working to ensure proper separation and recycling by installing garbage stations with easy-to-understand separation instructions in the offices of Tokyo Midtown Management.

# Extending the Useful Life of Buildings

The Mitsui Fudosan Group aims to extend the useful life of buildings, including office buildings, condominium buildings (built-for-sale, rental units) as well as detached houses (for-sale and customized), by enhancing their ability to withstand earthquakes, overall durability, and fire resistance, while also designing them so that maintenance and upgrading of plumbing and other equipment can be carried out easily. In addition, we engage in appropriate maintenance and renovations after buildings go into service.

For example, Mitsui Home offers the Keep Well long-term building support system to maintain quality and performance over the long-term, through a combination of inspection and upkeep every 10 years after building delivery.

Our efforts to extend the useful lifespan of our buildings lead directly to resource conservation and waste reduction.

## **Efforts to Appropriately Dispose of Waste**

The Mitsui Fudosan Group promotes the 3Rs, and we appropriately dispose of wastes that cannot be reused or recycled based on laws, regulations, and ordinances relating to appropriate disposal of wastes.

## On-Site Inspection of Waste Management Subcontractors and Disposal Facilities

In the Office Building Division, we make every effort to ensure that waste is disposed of appropriately, and to this end we conduct on-site inspections of our industrial waste management subcontractors, which are required to cooperate based on the Waste Disposal and Public Cleansing Act.

In the Retail Facility Division, from fiscal 2011 to fiscal 2012, we confirmed that waste was properly disposed of at our retail facilities in Japan, completing any adjustments to our agreements with waste management subcontractors. We audit and inspect numerous retail facilities annually to ensure compliance with adjusted waste disposal agreements.

## Appropriate Storage, Management, and Disposal of PCB Waste

The Mitsui Fudosan Group appropriately stores, manages, and disposes of PCB waste at its office buildings, retail facilities, and hotels based on the Law Concerning Special Measures Against PCB Waste.

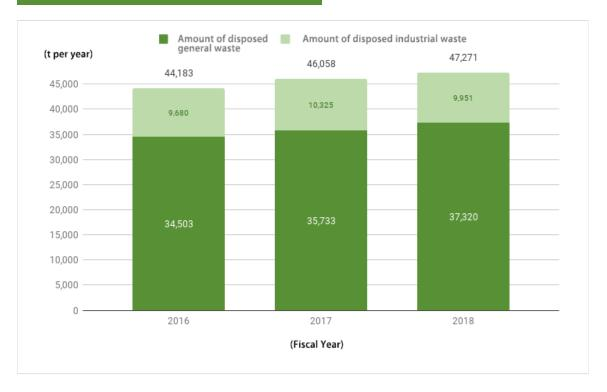
## **Waste Emissions**

## **Hazardous Waste (Specially Controlled Waste) Emissions**

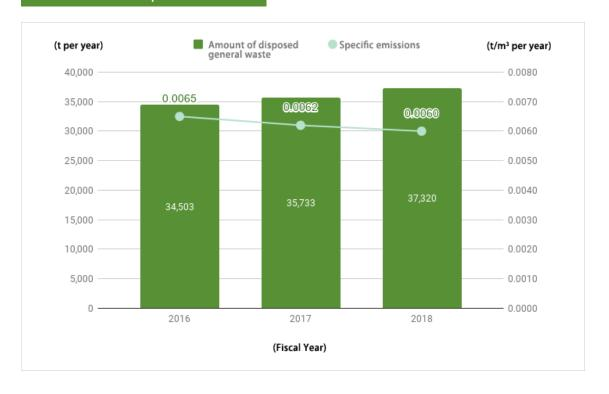
Emissions in fiscal 2018 of PCB waste, a type of hazardous waste (specially controlled waste), were 0 kg/year.

## **Non-Hazardous Waste Emissions**

## Trends in the Amount of Disposed Non-Hazardous Waste



# **Trends in Amount of Disposed General Waste**



# Trends in Amount of Disposed Industrial Waste

⇒ Please see here (Third-party verification) for data on disposed industrial waste.

# Scope of Data Collation

The scopes of data collation for hazardous and non-hazardous waste emissions encompasses, in principle, facilities for which disclosure is required under the Act on the Rational Use of Energy. However, some facilities are excluded.

# **Scope of Data Calculation (Waste Emissions)**

Business Division	Time		Fiscal year	
Business Division	Туре	2016	2017	2018
Overall	No. of target facilities (facilities)		118	121
Overali	Total floor area (m <sup>2</sup> )	5,339,523	5,803,409	6,247,209
Office buildings	No. of target facilities (facilities)	63	63	60
Office buildings	Total floor area (m <sup>2</sup> )	2,429,400	2,628,289	2,857,052
Retail facilities	No. of target facilities (facilities)	39	37	39
Retail facilities	Total floor area (m <sup>2</sup> )	2,753,039	2,754,780	2,872,148
Hotels	No. of target facilities (facilities)	12	12	14
noteis	Total floor area (m <sup>2</sup> )	151,626	150,619	158,761
Logistica	No. of target facilities (facilities)	0	2	3
Logistics	Total floor area (m <sup>2</sup> )	0	259,537	300,630
	No. of target facilities (facilities)	1	4	5
Other	Total floor area (m²)	5,459	10,183	58,618

## Note

1. Office buildings include Tokyo Midtown (Roppongi) and Kashiwa-no-ha Smart City Gate Square shops and the office building KOIL.

- Resort hotels are included in the scope for hotels.
   Facilities under the control of the General Administration Department as well as each branch have been included in Other.
- 4. Waste emissions in offices are included.

# **Annual Cost for Fines and Penalties Relating to the Environment**

In fiscal 2018, annual cost for fines and penalties relating to the environment was 0 yen in areas such as air pollution, water pollution, soil contamination, hazardous materials, and wastes.



Privacy Policy

Basic Policy on Specific Personal Information

Concerning Protection of Personal Information

Concerning Cookies and Access Logs

© 2020 Mitsui Fudosan Co., Ltd.



ESG Report	Environment	Climate Change				
					200	
ESG F	Report TOP		ESG Info	ormation	SDGs	and Neighborhood Creation
Management's Co	ommitment	ESG at the Mi Gro		Regarding the Discle ESG Repo		The Mitsui Fudosan Group: A History of Value Creation
Environment	Environment	Society	Society	Governance	<b>G</b> overnance	Special Reports
			Third-party Verificat	tion The Mitsui Fudo	san Group and SI	OGs List View of ESG Information

English ▶

# **Climate Change**

# Awareness of Climate Change

Since the Industrial Revolution, an increase in energy consumption has heightened the concentrations of greenhouse gases, such as carbon dioxide (CO<sub>2</sub>), in the atmosphere, and global warming is progressing. If warming continues without taking any effective countermeasures, there will be major changes in the earth's climate. This will cause phenomena such as rising sea levels and abnormal weather patterns, and have a great impact on the living environments of people and other organisms. Abnormal weather patterns will also increase the risk of damage to the business activities of the Mitsui Fudosan Group.

In order to curb global warming, reduce the risk to our Group due to climate change, protect environments where people and other organisms can live, and build a sustainable, low-carbon society, the Mitsui Fudosan Group believes that one of our key social missions as a real estate developer is to create, supply, and operate buildings and neighborhoods which curb energy consumption, and have low emissions of greenhouse gases.

# Policy

Based on our Group Environmental Policy, we create buildings and neighborhoods with low energy consumption and reduced emissions of greenhouse gases, and we aim to build a low-carbon society by taking steps together with our business partners, tenant companies and stores, and customers, to address global warming, such as conservation of energy.

## Goals∗

Over the medium to long-term, the Mitsui Fudosan Group shall reduce energy consumption per base unit (of floor area) by an average of 1% every year.

On a per unit basis (of floor area), energy consumption in fiscal 2018 was 0.04199  $k\ell$  of oil equivalent/m<sup>2</sup> per year, a reduction of 1.6% from the previous year.

Further, the Mitsui Fudosan Group aims to be utilizing 100% renewable energy in its business activities by the year 2050.

(For details on energy consumption per base unit [of floor area], please see "Energy Consumption.")

\*Goals: The primary greenhouse gas emitted by the Mitsui Fudosan Group is carbon dioxide (CO2) resulting from energy consumption. Therefore, no reduction goal has been set for greenhouse gas emissions, and our efforts are focused on the goal of reducing energy consumption.

# Participation in Initiatives Concerning Adaptation to Climate Change

## **Participation in the United Nations Global Compact**

The Mitsui Fudosan Group supports the UN Global Compact comprising 10 principles relating to human rights, labor, the environment, and anti-corruption advocated by the UN. We signed the compact in December 2018, and participate in the Global Compact Network Japan.

In 2001, our group established a Group Environmental Policy, and we have helped curb global warming by creating buildings and neighborhoods which conserve energy and have low greenhouse gas emissions, and we have also made efforts in areas such as prevention of environmental pollution, reduction of waste, and conservation of water and biodiversity. As a corporate group supporting offices, housing, and other infrastructure necessary for daily life, we will fulfill our social responsibility at an even higher level by making even greater efforts in the future in areas such as environmental conservation.

For details on the UN Global Compact, please see the following:

⇒ https://www.unglobalcompact.org/

## Affiliation with RE100

The Mitsui Fudosan Group is a member of RE100, a global initiative committed to utilizing 100% renewable energy. We are also proud to be fighting climate change as a recognized member of the JCLP (Japan Climate Leaders' Partnership), a local partner of RE100.



For more detailed information about RE100, please refer to the following link.

⇒ http://there100.org/companies

## Supporting the Task Force on Climate-related Financial Disclosures (TCFD)

The Mitsui Fudosan Group agrees with the disclosure of the associated risks and opportunities regarding climate change proposed by the Task Force on Climate-related Financial Disclosures (TCFD). Furthermore, we are also active as a member of the TCFD Consortium, a collective of Japanese companies supporting the TCFD.



For more detailed information about the TCFD, please refer to the following link.

⇒ https://www.fsb-tcfd.org/tcfd-supporters/

# Climate Change Management System

Mitsui Fudosan has established an ESG Management Committee subordinate to the ESG Promotion Committee (headed by the Representative Director, President and CEO), and is engaged in environmental initiatives such as measures to address global warming alongside Group companies subject to environmental policies.

(For details on the Mitsui Fudosan Group's Environmental Management System, please see "Environmental Management System.") 
⇒ To the "Environmental Management System" page

# Major Initiatives

# **Energy Conservation, Creation, and Storage**

In addition to energy conservation, the Mitsui Fudosan Group is actively engaged in energy creation using solar power and cogeneration systems, and energy storage using large-scale storage batteries. In this way, we create buildings and neighborhoods with low energy consumption and reduced emissions of greenhouse gases. We are also involved in energy-saving activities together with our business partners, tenant companies and stores, and customers.

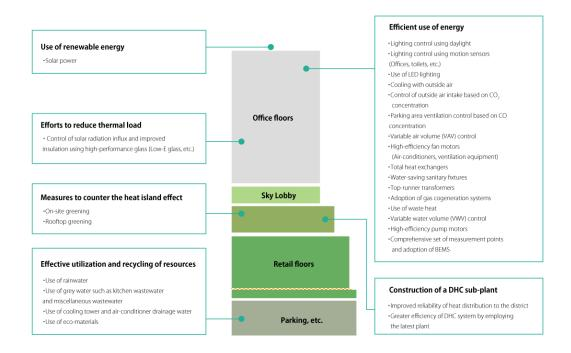
## **Energy Conservation, Creation, and Storage in Office Buildings**

## **Efforts at TOKYO MIDTOWN HIBIYA**

At TOKYO MIDTOWN HIBIYA (Chiyoda-ku, Tokyo), we employ an exterior covering and high-performance glass to reduce thermal load, use high-efficiency systems and energy-saving equipment such as lighting control systems that utilize daylight, and make use of waste heat from a gas cogeneration system. We also create energy through the installation of a solar power system (generation capacity approx. 20 kW). By using these energy conservation and creation systems, we have attained Level 3 for Perimeter Annual Load (PAL) and Energy Reduction Ratio (ERR) evaluation in the Tokyo Metropolitan Building Environmental Planning System, and the S Rank in self-assessment under the CASBEE (Comprehensive Assessment System for Built Environment Efficiency) scheme.

We have also installed a new sub-plant for district heating and cooling (DHC), and by linking it with an existing DHC plant in the Hibiya area, we have helped realize a high-efficiency energy supply for the entire district.

## Overview of Environmental Efforts at TOKYO MIDTOWN HIBIYA



## Efforts at the Nihonbashi Takashimaya Mitsui Building

The Nihonbashi Takashimaya Mitsui Building (Chuo-ku, Tokyo) has attained Level 3 for PAL/ERR evaluation in the Tokyo Metropolitan Building Environmental Planning System.



Nihonbashi Takashimaya Mitsui Building (computer graphic, perspective view)

# Office Buildings in Tokyo Certified Again as Excellent Designated GHG Offices by the Tokyo Metropolitan Government

Since fiscal 2010, we have been acquiring and renewing certification for office buildings in the Tokyo metropolitan area based on the standards established by the Tokyo Metropolitan Government for Excellent Designated GHG Offices\*.

At these office buildings, we are switching to energy-saving equipment, holding meetings to promote CO<sub>2</sub> reduction, strengthening systems for collaboration with tenants, and promoting energy conservation activities.

As of April 1, 2019, Mitsui Fudosan has six office complexes (eight buildings) designated as Top Level Offices and eight office complexes (eleven buildings) as Semi-Top Level Offices under the Excellent Designated GHG Offices program.

\*Tokyo Metropolitan Government's Excellent Designated GHG Offices: The Tokyo Metropolitan Government uses 213 criteria for evaluating the impact of management systems, building equipment performance, and office building equipment operations on reducing CO2 emissions. Office buildings that receive this designation are singled out for their exceptional promotion of global warming countermeasures. The system alleviates liability for CO2 emissions, and has two ranks: Top Level Office (a score of at least 80 points) and Semi-Top Level Office (a score of at least 70 points).

# List of Tokyo Metropolitan Government's Excellent Designated GHG Offices Certifications (as of April 1, 2019)

Top Level Offices	Semi- Top Level Offices
Nihonbashi Mitsui Tower (Update)  Tokyo Midtown (Update)  Ginza Mitsui Building (Update)  Gran Tokyo North Tower (Update)  Gran Tokyo South Tower (Update)  Sumitomo Mitsui Banking Corporation Building (Update)	Nihonbashi 1-chome Mitsui Building (Update) Shiodome City Center (Update) Gate City Ohsaki (Update) Akasaka Biz Tower (sub-lease)(Update) Kasumigaseki Building* (Tokyo Club Building)(Update) Shinjuku Mitsui Building (Update) Muromachi Higashi Mitsui Building * (Muromachi Furukawa Mitsui Building, Muromachi Chibagin Mitsui Building) Ilidabashi Grand Bloom
6 office complexes (6 buildings)	8 office complexes (11 buildings)
	Total: 14 office complexes (17 buildings)

<sup>\*</sup>Note: Kasumigaseki Building and Tokyo Club Building are two buildings considered to be one office complex. Muromachi Higashi Mitsui Building, Muromachi Furukawa Mitsui Building, and Muromachi Chibagin Mitsui Building are three buildings considered to be one office complex.

# **Energy Conservation at Large-Scale Logistics Facilities**

At our large-scale logistics facilities, Mitsui Fudosan Logistics Parks (MFLP), we are installing LED lighting and solar power systems.



Solar power panels at MFLP Inazawa (generation capacity approx. 1,500 kW)



Solar power panels at MFLP Ibaraki (generation capacity approx. 2,000 kW)

## **Energy Conservation at Mitsui Repark Parking Lots**

Under the "Mitsui Repark" brand of Mitsui Fudosan Realty, we are creating next-generation parking lots based on the four key concepts of safety/security, innovation, environmental awareness, and disaster recovery assistance.

For instance, we have installed a hybrid solar system at the Mitsui Repark Minatomachi Niigata Parking Lot (Chuo-ku, Niigata City) which generates and stores solar power, and then illuminates the LED lighting of signage at night. Not only does the system reduce CO<sub>2</sub> emissions, it also acts as an emergency power source in case of a disaster or power outage.



Solar power panels of the hybrid solar system at the Mitsui Repark Minatomachi Niigata Parking Lot

# **Megasolar Projects**

Mitsui Fudosan engages in megasolar power projects. As of the end of fiscal 2019, we operate five megasolar power stations. Planned total generating capacity for the five stations is 72 MW, with approximately 70 million kWh generated in a year, equivalent to the annual power needs of approximately 20,000 typical households.

# List of Mitsui Fudosan Solar Power Stations (As of the end of fiscal 2019)

Facility name	Location	Date operations started	Planned generation capacity
Mitsui Engineering & Shipbuilding and Mitsui Fudosan Oita Solar Power Plant	Oita, Oita Prefecture	1 December 2013	Approx. 21 MW (including 4 MW expansion)
Mitsui Fudosan Sanyo-Onoda Solar Power Plant	Sanyo-Onoda, Yamaguchi Prefecture	1 December 2013	Approx. 13 MW
Mitsui Fudosan Tomakomai Solar Power Plant	Tomakomai, Hokkaido	1 April 2014	Approx. 24 MW
Mitsui Fudosan Hachinohe Solar Power Plant	Hachinohe, Aomori Prefecture	1 October 2014	Approx. 8 MW
Mitsui Fudosan Omuta Solar Power Plant	Omuta, Fukuoka Prefecture	1 December 2014	Approx. 6 MW
Total			Approx. 72 MW

# **Energy Management System**

The Mitsui Fudosan Group is installing optimal energy management systems at each type of property: office buildings, retail facilities, condominiums, and detached housing. We are also introducing area energy management systems to link the energy management systems of individual buildings, and manage energy over an entire block.

# **Examples of Energy Management System Adoption**

Type of building	Type of energy management system	Buildings with Energy Management Systems Installed
Office buildings	BEMS	TOKYO MIDTOWN HIBIYA     Nihonbashi Takashimaya Mitsui Building etc.
Commercial facilities	BEMS	LaLaport TOKYO-BAY     LaLaport KOSHIEN     MITSUI OUTLET PARK KITAHIROSHIMA     etc. (16 facilities)

Type of building	Type of energy management system	Buildings with Energy Management Systems Installed
Built-for-sale condominiums	HEMS (each condominium), MEMS (communal areas, overall)	Mitsui Fudosan Residential's  LaLaport TOKYO-BAY  LaLaport KOSHIEN  MITSUI OUTLET PARK KITAHIROSHIMA  etc. (16 facilities)
Built-for-sale detached housing	HEMS	Mitsui Fudosan Residential's  • Fine Court Keihanna Koen Toshi  • Fine Court Todoroki Okeitei  etc.
Custom-built detached residence	HEMS	Mitsui Home's  • green's II Series  • green's ZERO Series  etc.
Entire block	AEMS, TEMS, etc.	Kashiwa-no-ha Smart City (Kashiwa-no-ha AEMS)     Park City Musashikosugi The Garden etc.

#### Note:

BEMS: Building Energy Management System MEMS: Mansion Energy Management System HEMS: Home Energy Management System AEMS: Area Energy Management System TEMS: Town Energy Management System

# Curbing CO<sub>2</sub> Emissions from Automobiles

To restrict CO<sub>2</sub> emissions from automobiles, the Mitsui Fudosan Group installs electric vehicle recharging stations and provides services at its retail facilities that encourage the use of public transportation.

# Establishing Infrastructure to Respond to the Increase in Electric Vehicles

Mitsui Fudosan Realty is installing charging stations for electric vehicles (EVs) and plug-in hybrid vehicles (PHVs) at the Mitsui Repark payby-the-hour parking lots.

Charging stations for EVs and PHVs are also being installed in the parking lots of retail facilities like LaLaport SHONAN HIRATSUKA (Hiratsuka City, Kanagawa) and built-for-sale condominiums like Park City Musashikosugi The Garden (Nakahara-ku, Kawasaki City).



EV and PHV charging station at the Mitsui Repark Henn na Hotel Maihama Tokyo Bay Parking Lot (Urayasu City, Chiba)

# **Energy Consumption**

Energy consumption by Mitsui Fudosan (see Scope of Data Calculation) has been on a slight rising trend since fiscal 2015, and in fiscal 2018 was 268,800 kl of oil equivalent per year, for a 4.6% increase year on year. However, energy consumption per base unit (of floor area) was 0.04199 kl (oil equivalent)/m² per year, a reduction of 1.6% from the previous fiscal year.

# **Trends in the Amount of Energy Consumption**

⇒ Please see here (Third-party verification) for data on energy consumption.

## **Greenhouse Gas Emissions**

Greenhouse gases (GHG) emitted due to the business activities of Mitsui Fudosan (see Scope of Data Calculation) are primarily carbon dioxide (CO<sub>2</sub>) resulting from energy consumption. Aside from that, emitted chlorofluorocarbons (e.g., HFC) also fall under the same category. GHG emissions at Mitsui Fudosan have been almost flat since fiscal 2016, and in fiscal 2018, the figure of 512,800 t-CO<sub>2</sub> per year was almost the same as the previous year. However, GHG emissions per base unit (of floor area) were 0.08011 t-CO<sub>2</sub>/m<sup>2</sup> per year, down 4.7% compared with the previous fiscal year.

## Total greenhouse gas emissions by scope

⇒ Please see here (Third-party verification) for data on total greenhouse gas emissions by scope.

# Scope of Data Calculation

The scope of data calculation for energy consumption and GHG emissions encompasses facilities for which disclosure is required under the Act on the Rational Use of Energy.

## Scope of Data Calculation (Energy Consumption, Greenhouse Gas (CO<sub>2</sub>) Emissions)

Business Division	T	Fiscal year		
Business Division	Туре	2016	2017	2018
0	No. of target facilities (facilities)	154	163	157
Overall	Total floor area (m <sup>2</sup> )	5,673,109	6,024,150	6,400,710
Office buildings	No. of target facilities (facilities)	82	90	81
Office buildings	Total floor area (m <sup>2</sup> )	2,482,891	2,728,958	2,897,021
Retail facilities	No. of target facilities (facilities)	43	45	46
Retail facilities	Total floor area (m <sup>2</sup> )	2,851,201	2,864,433	2,973,917
Hadala	No. of target facilities (facilities)	12	12	14
Hotels	Total floor area (m <sup>2</sup> )	151,626	150,619	158,761
Louistico	No. of target facilities (facilities)	0	3	3
Logistics To	Total floor area (m <sup>2</sup> )	0	265,059	300,630
041	No. of target facilities (facilities)	14	13	13
Other	Total floor area (m <sup>2</sup> )	63,168	15,080	70,380

## Note

- 1. Office buildings include Tokyo Midtown (Roppongi) and Kashiwa-no-ha Smart City Gate Square shops and the office building KOIL.
- 2. Resort hotels are included in the scope for hotels.
- 3. Facilities under the control of the General Administration Department as well as each branch have been included in Other.
- 4. Energy consumption and GHG emissions total floor area data takes into consideration the operating month
- Energy consumption and GHG emissions at offices are included.





Privacy Policy Basic Policy on Specific Personal Information

Concerning Protection of Personal Information

Concerning Cookies and Access Logs

Usage Notice

© 2020 Mitsui Fudosan Co., Ltd.



日本語 ▶ English ▶

ESG Report TOP

ESG Information

SDGs and Neighborhood Creation

Management's Commitment

Environment

Society

Society

Governance

Special Reports

The Mitsui Fudosan Group: A History of Value Creation

The Mitsui Fudosan Group: A Special Reports

Third-party Verification

The Mitsui Fudosan Group and SDGs

List View of ESG Information

# **Biodiversity**



# Policy

Based on our Group Environmental Policy, we strive to protect the precious natural environment in urban areas and preserve the trees and forests that pass on the memories and history of the land. We also work to create new green spaces in urban areas. Recognizing the maturity that comes with age, we are also working to create and restore greenery and biotopes that are in harmony with the surrounding environment and preserve biodiversity.

# Major Initiatives

# **Biodiverse Regions**

## **Business Activities in National Parks**

Among the regions where the Mitsui Fudosan Group is engaged in business activities, the resort hotel HAIMURUBUSHI (Yaeyama District, Okinawa) is located in an ordinary zone of Iriomote-Ishigaki National Park, the TOBA HOTEL INTERNATIONAL (Toba City, Mie) in an ordinary zone of Ise-Shima National Park, and the NEMU RESORT and AMANEMU (both in Shima City, Mie) are located in an ordinary zone and a special zone in Ise-Shima National Park.

# **Group-Managed Forests**

The Mitsui Fudosan Group owns roughly 5,000 hectares of forest (equivalent to 1,063 Tokyo Domes\*) in 31 cities, towns and villages in Hokkaido. Less than 40% is natural forest of trees such as Mongolian oak, and management is kept to a minimum so they can be preserved in their natural state. More than 60% is hand-planted Sakhalin fir and other varieties, and we conduct planned tree-planting and provide appropriate management and care. By using timber from our group managed forests as building materials, we create "never-ending forests."

# **Policy for Biodiverse Regions**

In the regions inside national parks where our four resort hotel facilities are located, we are working to create and restore wildlife habitats lost due to development, and are working to minimize the impact of business activities on wildlife habitats in these regions. Using these rich natural surroundings, we also strive to provide venues and opportunities for activities in touch with nature.

<sup>\*</sup>Calculation based on Tokyo Dome covering 4.7 hectares.

## Creation of About 2,000 m<sup>2</sup> of Green Space in TOKYO MIDTOWN HIBIYA (Greening Rate: 40%)

At TOKYO MIDTOWN HIBIYA (Chiyoda-ku, Tokyo), the planted foliage incorporates the same local varieties of trees as the adjacent Hibiya Park located across the road, to ensure harmony with the park's lush greenery. The Parkview Garden (sixth floor), Sky Garden (ninth floor) and other amenities provide approximately 2,000 m<sup>2</sup> of green space (greening rate\* 40%).

\*Greening rate:Green area is calculated based on the method outlined in the greenery program of the Tokyo Nature Conservation Ordinance. Greening rate (%) = (Rooftop green area + Ground green area) / (Site area - Building area + Usable rooftop area) x 100



TOKYO MIDTOWN HIBIYA

Greenery plan for TOKYO MIDTOWN HIBIYA





Parkview Garden

Sky Garden

# **Preserving and Creating Wildlife Habitats**

The neighborhood of Tokyo Midtown (Minato-ku, Tokyo) is a redevelopment of a former Japan Defense Agency (JDA) site in Roppongi. Approximately 140 trees remaining on the former JDA site were preserved and transplanted, and in combination with the adjacent Hinokicho Park (Minato-ku) approximately 40% of the development area (roughly 4 hectares) forms a richly green open space, for a green area about 2.7 times that during the JDA era.

A wild bird survey was carried out from October 2016 to June 2017 in these green spaces of Tokyo Midtown, and the results confirmed birds of 6 orders, 18 families, and 25 species. These include the Northern Goshawk, Great Egret, Black Kite, and Bull-Headed Shrike, all of which appear on the Red List of the Tokyo Metropolitan Government, indicating important wildlife species for protection.

Moreover, within the premises, a handbook introducing the wild birds discovered in the survey is available for visitors to look at.



Wild Bird Handbook for Tokyo Midtown

Green space in Tokyo Midtown (Midtown Garden)



Wild birds living in Tokyo Midtown

## **Restoring Wildlife Habitats**

The resort hotel NEMU RESORT (Shima City, Mie) is located in Ise-Shima National Park, which overlooks Ago Bay. Large parts of the tidal wetlands and seaweed beds in Ago Bay have been lost, and efforts to restore the tidal wetlands and seaweed beds, and thereby rejuvenate a flourishing ocean, are moving forward through a joint project by industry, government, academia, and the local community.

At the NEMU RESORT, a project has been underway since fiscal 2012 to restore a roughly two-hectare coastal plot of open land in the park (abandoned agricultural land) as a tidal wetland, and after restoration we are checking habitation by wildlife such as Flathead Grey Mullet, Japanese Black Seabream, and Japanese Intertidal Crab.

At AMANEMU (Shima City, Mie) which opened in March 2016, a pre on-site vegetation survey was carried out based on the REFOREST development concept (reclaiming nature on land damaged in the past by repeated development and deforestation). Based on the results, we selected the principal trees of existing forests on the site, and carried out priority planting starting from locations artificially developed with no trees, such as lawns. In this way, we worked to restore the forest in harmony with the natural environment of the region.

# Provision of Venues and Opportunities for Activities in Touch with Nature

At the resort hotel NEMU RESORT (Shima City, Mie), we offer programs to experience nature such as Bird Watching Strolls and Satoyama Nature Tours, led by dedicated nature specialists and guides. We also offer programs to experience nature at HAIMURUBUSHI (Yaeyama District, Okinawa) such as Nighttime Park Tours, scuba diving, and snorkeling.

## **Initiatives for Sustainable Forest Resource Procurement**

To ensure sustainable procurement of forest resources, Mitsui Home—as a company using such resources—has formulated the Mitsui Home Group Resource Procurement Guidelines, which set forth procurement policy and scope of applicability. In the Eco-Action Plan 2020, we set a

medium-term goal (2020) of maintaining 100% achievement of internal procurement standards relating to legality, and we are continuing our efforts within that framework.

# The Mitsui Home Group Resource Procurement Guidelines (Overview)

## **Procurement Philosophy**

As a company that draws on trees and forests in the conduct of its business activities, Mitsui Homes adheres strictly to a policy of sustainable forest resource procurement to ensure an abundant ecosystem and to maintain regional society. Moving forward, the company will work diligently to reduce its global environmental load.

## **Procurement Policy**

1 Confirm the legality of timber and lumber products

When procuring from countries and regions where the possibility of illegal harvesting exists, the legality of timber and lumber procured are confirmed in advance.

2 Procure sustainable forest resources

We promote procurement of forest resources from sources that practice sustainable harvesting, to protect precious forests, their environments and biodiversity.

3 Protect precious species

We work to protect valuable and endangered tree species.

4 Manage and maintain the supply chain

We work with partners to manage and promote legal, sustainable supply chains.

# Implementation of Biodiversity Risk Assessments

When carrying out a new development project, the Mitsui Fudosan Group confirms the presence of trees, forests, and other elements of the natural environment that should be preserved on development sites, and we preserve, transplant, or conserve trees, forests and other natural features when needed.

In developing regions with many natural areas, we assess environmental impact on plants, animals, and ecosystems based on laws, regulations, and ordinances relating to environmental impact assessments and protection of the natural environment.



Environmentally Friendly Supply Chain

Privacy Policy

Basic Policy on Specific Personal Information

Concerning Protection of Personal Information

Concerning Cookies and Access Logs

Usage Notice

© 2020 Mitsui Fudosan Co., Ltd.



日本語 English >

**ESG Report** Environment Environmentally Friendly Supply Chain

> **ESG Report TOP ESG** Information SDGs and Neighborhood Creation

Environment Society Governance Special Reports

ESG Report

# **Environmentally Friendly Supply Chain**

# **Policy**

As a corporate group supporting offices, housing, and other infrastructure necessary for daily life, we at the Mitsui Fudosan Group recognize that it is our social responsibility to reduce our environmental impact and conserve the environment to an even higher standard. To accomplish this, we believe efforts should be made throughout the entire supply chain to promote environmentally friendly, sustainable procurement. We have formulated Sustainable Procurement Standards summarizing basic guidelines in this area. We published these standards on our website in December 2018, and have notified our main business partners.

Our Sustainable Procurement Standards specify environmental guidelines, as well as basic guidelines on six items—including compliance with laws and regulations and respect for human rights relating to labor—as standards to be complied with or actively promoted by both the Mitsui Fudosan Group and its suppliers. The idea is to share these standards within the Mitsui Fudosan Group, build and operate an ordering and contract process in line with the nature of our business, and also notify and request the understanding of our business partners. To realize a sustainable society, we will work to promote environmentally friendly sustainable procurement throughout our supply chain.

## Procurement Standards for Environmental Awareness (Excerpt from the Mitsui Fudosan Group's Sustainable Procurement Standards)

## **5. Consideration for the Environment**

- Strive to reduce resource use including energy, CO2 emissions and water use, etc.
- · Manage and reduce in an appropriate manner contaminated substances and generation of waste materials
- · Show consideration for biodiversity
- · Preserve the environment, including the aforementioned items

For details on the Mitsui Fudosan Group's Sustainable Procurement Standards, see Policy under Social Supply Chain.

⇒ For details on the Mitsui Fudosan Group's Sustainable Procurement Standards

Building Management System to Measure the Energy Efficiency of Our Real Estat6 Properties

⇒ Please see "Climate Change" > "Examples of Our Activities" > "Energy Management System".

**Biodiversity Conservation Project at Our Real Estate Properties** 

⇒ Please see "Biodiversity" > "Major Initiatives".

# Water Usage at Our Real Estate Properties

⇒ Please see "Water" > "Water Usage".

# **Energy Consumption at Our Real Estate Properties**

 $\Rightarrow$  Please see "Climate Change" > "Energy Consumption"

# **Greenhouse Gas Emissions at Our Real Estate Properties**

 $\Rightarrow$  Please see "Climate Change" > "Greenhouse Gas Emissions".



Privacy Policy

Basic Policy on Specific Personal Information

Concerning Protection of Personal Information

Concerning Cookies and Access Logs

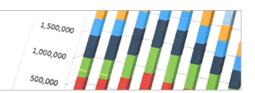
Usage Notice

© 2020 Mitsui Fudosan Co., Ltd.



ESG Report Environment Other Environmental Data							
ESG Report TOI	<b>D</b>	ESG Info	ormation	SDGs and Neighborhood Creation			
Management's Commitmer	ESG at	the Mitsui Fudosan Group	Regarding the Disclosure of our ESG Report		The Mitsui Fudosan Group: A History of Value Creation		
Environment Environmer	ment Environment Society Society Governance Sovernance Spec		Special Reports				
		Third-party Verificat	ion The Mitsui Fudos	san Group and SD0	Gs List View of ESG Information		

# Other Environmental Data



English ▶

# Environmental Accounting (Mitsui Fudosan Office Building Division)

# **Calculation of Environmental Accounting**

- Investment and expenses required for environmental conservation were calculated in the environmental conservation costs. In addition, fiscal 2002 is regarded as the base fiscal year for comparisons/calculations.
- · Expenses for environmental conservation costs include depreciation allowance for equipment, etc. invested in.
- Among environmental conservation costs related to administrative activities, expenses for conducting occupational knowledge training and other expenses are posted.
- The basis for conversion into CO<sub>2</sub> with respect to environmental conservation effects is as follows. In order to compare with the base fiscal year, the numerical values for the fiscal year under review and the previous fiscal year were also calculated on the following basis.

CO<sub>2</sub> emissions coefficient (other than electricity):

The CO<sub>2</sub> emissions coefficient indicated in the Enforcement Ordinance of the Act on Promotion of Global Warming Countermeasures (revised in December 2002).

CO2 emissions coefficient (electricity):

The CO<sub>2</sub> emissions coefficient indicated in the Enforcement Ordinance of the Act on Promotion of Global Warming Countermeasures (revised in December 2002) (the numerical value for general electric power suppliers is used).

• Targeted properties of the fiscal year under review differ from those of the previous fiscal year and base fiscal year.

# Cost of Environmental Conservation (Fiscal 2018)

Scope of calculations: Office buildings that Mitsui Fudosan owns or partially owns (targeted: 66 buildings) Applicable period: April 1, 2018 – March 31, 2019 Base fiscal year: Fiscal 2002

(thousand yen)

Classification		Classification	Contents of Major Initiatives		Current Expenses	Cumulative Expenses from Base Fiscal Year
	Environmental Conservation Costs to Reduce Environmental Impact Generated through Production/ Service Activities in Business Areas (costs in business areas)		-	430,174	967,009	13,298,832
1	Breakdown	1-1 Antipollution Costs	Effluent Treatment Facility, Smoke Density Measurements, Countermeasures against Legionella Bacteria, etc.	3,480	23,766	497,122
		1-2 Global Environment Conservation Costs	Renovation of Heat Sources, Renovation of Air Conditioners, External CO2 Control, Renewal of Central Monitoring Stations, Midperformance Filter Cleaning, etc.	424,394	657,294	8,613,361
		1-3 Resource Recycling Costs	Facility to Recycle Wastewater, Expenses to Recycle Food Scraps,  Expenses to Recycle Fluorescent Light and Batteries, etc.	2,300	285,949	4,188,349
2	Costs to Reduce Environment Load  Generated Upstream or Downstream Due to  Production/Service Activities  (Upstream/Downstream Costs)		-	0	0	0
3	Environment Conservation Cost in Administrative Activities (Administrative Activity Costs)		Expenses to Comply with Environmental Laws and Ordinances,  Expenses to Provide Environmental Education, etc.		85,651	1,419,830
4	Environment Conservation Cost in Research and Development Activities (Research and Development Costs)		Environmental-related Research and Development Expenses,  Depreciation on Facilities Related to Research and Development  Personnel Expenses for Environment related Research and Development		0	42,440
5	Environment Conservation Cost in Social Activities (Social Activity Costs)		Planting Refurbishments, Maintenance Expenses for Outdoor Facility Planting, etc.		74,598	819,018
6	Costs to Handle Environmental Damage (Environmental Damage Costs)		-	0	0	0
Tota	al			430,809	1,127,258	15,580,120

# **Environmental Conservation Effects (Fiscal 2018)**

Scope of calculations: Office buildings that Mitsui Fudosan owns or partially owns (targeted: 67 buildings)

Applicable period: April 1, 2018 – March 31, 2019

Base fiscal year: Fiscal 2002

			Environmental Load Index						
Contents of Effects		Current Fiscal Year	Previous Fiscal Year	Base Fiscal Year	Year-on-year Change (Current fiscal year- Previous fiscal year)	Compared with Base Fiscal year (Current fiscal year-Base fiscal year)			
	Consumption by Floor Area of Crude Oil Equivalent to Fuel/Electricity for Administrative Use (after correction based on occupancy ratio) [crude oil equivalent kl/thousand m²]*1		2.01	2.00	3.16	0.01	-1.15		
Energy- saving for Administrative Use	Consumption by Floor Area of CO2 Equivalent to Fuel/ Electricity for Administrative Use (after correction based on occupancy ratio) [equivalent t-CO2/thousand m <sup>2</sup> ]*2		3.10	3.08	4.87	0.02	-1.77		
	Break-down of Each Energy	Electricity: Consumption by Floor Area of Electric Power Consumed for Administrative Use (after correction based on occupancy ratio) [thousand kWh/thousand m²]*3	6.69	6.77	10.94	-0.08	-4.25		
		Gas: Consumption by Floor Area of Gas Consumed for Administrative Use (after correction based on occupancy ratio) [thousand m³/thousand m²]*4	0.29	0.26	0.32	0.03	-0.03		
		DHC: Consumption by Floor Area of DHC Purchased for Administrative Use (after correction based on occupancy ratio) [MJ/thousand m <sup>2</sup> ]*5	13,616.79	10,942.76	24,258.57	2,674.03	-10,641.78		
Water: Consumption by Floor Area of Water Consumed for Administrative Use (after correction based on occupancy ratio)  [t/thousand m²]*6		40.78	40.15	77.96	0.63	-37.18			
Consumption by Floor Area of Disposed Waste (after correction based on occupancy ratio) [t/thousand m <sup>2</sup> ]*7		0.47	0.63	1.19	-0.16	-0.72			
Improvement of Recycling Rate to Total Waste [%]		72.52	71.32	44.77	1.20	27.75			

<sup>\*1</sup> Crude oil equivalent to fuel/electricity use [kl] / (total floor area [thousand m2] x occupancy ratio)

<sup>\*2</sup> CO2 equivalent to fuel/electricity use for administrative use [t-CO2] / (total floor area [thousand m²] x occupancy ratio)

<sup>\*3</sup> Electric power consumed for administrative use [thousand kWh] / (total floor area [thousand m²] x occupancy ratio)

<sup>\*4</sup> Gas consumed for administrative use [thousand m³] / (total floor area [thousand m²] x occupancy ratio)

 $<sup>^{\</sup>star}5$  DHC purchased for administrative use [MJ] / (total floor area [thousand m²] x occupancy ratio)

<sup>\*6</sup> Water consumed for administrative use [t] / (total floor area [thousand m²] x occupancy ratio)

<sup>\*7</sup> Amount of disposed waste [t] / (total floor area [thousand m²] x occupancy ratio)

# **Environmental Data by Prefectural/Municipal Ordinance**

The Mitsui Fudosan Group wholeheartedly endorses all local government policies relating to climate change, including those of the Tokyo Metropolitan Government, and actively provides environmental data in accordance with prefectural/municipal ordinance.

# **Bureau of Environment, Tokyo Metropolitan Government**

## Report on Measures against Global Warming

http://www8.kankyo.metro.tokyo.jp/ondanka/ad135gcce/index.php?ac=establishment&type=ent&code=01049&sys=13

http://www8.kankyo.metro.tokyo.jp/ondanka/ad135gcce/index.php?ac=enterprise&ent=三井不動産&entId=&addr=null&pre=null&cnt=

## Environmental Data Based on Ordinances of the Tokyo Metropolitan Government (1.01MB)

https://www.mitsuifudosan.co.jp/corporate/esg\_csr/pdf/2019/env\_tokyo\_2019.pdf

## Environmental Data Based on Ordinances of the Yokohama Municipal Government (550KB)

https://www.mitsuifudosan.co.jp/corporate/esg\_csr/pdf/2019/env\_yokohama\_2019.pdf

## Environmental Data Based on Ordinances of the Saitama Prefectural Government (587KB)

https://www.mitsuifudosan.co.jp/corporate/esg\_csr/pdf/2019/env\_saitama\_2019.pdf

# Environmental Data Based on Ordinances of the Hiroshima Municipal Government (261KB)

https://www.mitsuifudosan.co.jp/corporate/esg\_csr/pdf/2019/env\_hiroshima\_2019.pdf

K Environmentally Friendly Supply Chain

Privacy Policy

Health and Safety

Usage Notice