Major Projects Lineup

November 2021



https://www.mitsuifudosan.co.jp/english/

Existing Projects Office Buildings (Owned)

	Chuo-ku				
Facility name	Mitsui Main Building	Nihonbashi Mitsui Tower	Nihonbashi 1-Chome Mitsui Building	Muromachi Higashi Mitsui Building	Muromachi Furukawa Mitsui Building
Location	Chuo-ku, Tokyo	Chuo-ku, Tokyo	Chuo-ku, Tokyo	Chuo-ku, Tokyo	Chuo-ku, Tokyo
Total floor space	≈ 32,000m ²	≈ 131,000m ²	≈ 98,000m ²	≈ 41,000m ²	≈ 62,000m ²
Completion	Jun. 1929	Jul. 2005	Jan. 2004	Oct. 2010	Feb. 2014
		Chu	o-ku		
Facility name	Muromachi Chibagin Mitsui Building	Nihonbashi Astellas Mitsui Building	Ginza Mitsui Building	Hamarikyu Mitsui Building	Nihonbashi Takashimaya Mitsui Building
Location	Chuo-ku, Tokyo	Chuo-ku, Tokyo	Chuo-ku, Tokyo	Chuo-ku, Tokyo	Chuo-ku, Tokyo
Total floor space	≈ 29,000m ²	≈ 27,000m ²	≈ 50,000m ²	≈ 32,000m ²	≈ 148,000m ²
Completion	Feb. 2014	Jan. 2013	Sep. 2005	Nov. 2011	Jun. 2018
	Chuo-ku		Chiyo	da-ku	
Facility name	Nihonbashi Muromachi Mitsui Tower	Tokyo Midtown Hibiya	Sumitomo Mitsui Banking Corporation Head Office Building	GranTokyo North Tower	Kasumigaseki Building
Location	Chuo-ku, Tokyo	Chiyoda-ku, Tokyo	Chiyoda-ku, Tokyo	Chiyoda-ku, Tokyo	Chiyoda-ku, Tokyo
Total floor space	≈ 168,000m ²	≈ 189,000m ²	≈ 80,000m ²	≈ 172,000m ²	≈ 154,000m ²
Completion	Mar. 2019	Feb. 2018	Jul. 2010	Oct. 2007	Apr. 1968

Existing Projects Office Buildings (Owned)

		Chiyo	oda-ku		
Facility name	Jinbo-cho Mitsui Building	Marunouchi Mitsui Building	lidabashi Grand Bloom	Otemachi One	
Location	Chiyoda-ku, Tokyo	Chiyoda-ku, Tokyo	Chiyoda-ku, Tokyo	Chiyoda-ku, Tokyo	
Total floor space	≈ 89,000m ²	≈ 20,000m ²	≈ 124,000m ²	≈ 358,000m ²	
Completion	Mar. 2003	Feb. 1981	Jun. 2014	Feb. 2020	
	Shinag	gawa-ku		Minato-ku	
Facility name	Gate City Osaki	OSAKI BRIGHT TOWER	Tokyo Midtown	Shiodome City Center	Aoyama OM-SQUARE
Location	Shinagawa-ku, Tokyo	Shinagawa-ku, Tokyo	Minato-ku, Tokyo	Minato-ku, Tokyo	Minato-ku, Tokyo
Total floor space	≈ 292,000m ²	≈ 92,000m ²	≈ 247,000m ²	≈ 210,000m ²	≈ 47,000m ²
Completion	Jan. 1999	Apr. 2015	Jan. 2007	Jan. 2003	Jul. 2008
	Sapporo	Yokohama	0:	saka	Kyoto
Facility name	Sapporo Mitsui JP Building	Yokohama Mitsui Building	Nakanoshima Mitsui Building	Yodoyabashi Mitsui Building	Kyoto Mitsui Building
Location	Sapporo, Hokkaido	Yokohama, Kanagawa	Osaka, Osaka	Osaka, Osaka	Kyoto, Kyoto
Total floor space	≈ 68,000m ²	≈ 90,000m ²	≈ 71,000m²	≈ 45,000m ²	≈ 25,000m ²
Completion	Aug. 2014	Feb. 2012	Aug. 2002	Mar. 2008	Sep. 1984

Existing Projects Retail Facilities (Owned)

Store sales are full-year FY2019 results before COVID-19 expansion.						
		Regional S	Shopping Cent	er		
Project name	LaLaport TOKYO-BAY	LaLaport KOSHIEN	LAZONA Kawasaki plaza	Urban Dock LaLaport TOYOSU1 • 2	LaLaport KASHIWANOHA	
Location	Funabashi, Chiba	Nishinomiya, Hyogo	Kawasaki, Kanagawa	Koto-ku, Tokyo	Kashiwa, Chiba	
Store floor space	≈ 102,000m ²	≈ 59,000m ²	≈ 79,000m ²	≈ 60,000m ²	≈ 50,000m ²	
Number of stores	≈ 460	≈ 150	≈ 330	≈ 180	≈ 180	
Open	Apr. 1981	Nov. 2004	Sep. 2006	Oct. 2006	Nov. 2006	
Store sales (FY2019)	¥75.8 billion	¥19.6 billion	¥92.8 billion	¥37.0 billion	¥24.2 billion	
Project name	LaLaport YOKOHAMA	DiverCity Tokyo Plaza	LaLaport IZUMI	LaLaport FUJIMI	LaLaport EBINA	
Location	Yokohama, Kanagawa	Koto-ku, Tokyo	Izumi, Osaka	Fujimi, Saitama	Ebina, Kanagawa	
Store floor space	≈ 93,000m ²	≈ 47,000m ²	≈ 55,000m ²	≈ 80,000m ²	≈ 54,000m ²	
Number of stores	≈ 280	≈ 150	≈ 210	≈ 290	≈ 260	
Open	Mar. 2007	Apr. 2012	Oct. 2014	Apr. 2015	Oct. 2015	
Store sales (FY2019)	¥46.1 billion	¥27.0 billion	¥29.0 billion	¥49.1 billion	¥37.3 billion	
Project name	LaLaport EXPOCITY	LaLaport SHONAN HIRATSUKA	LaLaport NAGOYA minato AQULS	LaLaport Numazu		
Location	Suita, Osaka	Hiratsuka, kanagawa	Nagoya, Aichi	Numazu, Shizuoka		
Store floor space	≈ 88,000m ²	≈ 60,000m ²	≈ 60,000m ²	≈ 64,000m ²		
Number of stores	≈ 310	≈ 250	≈ 220	≈ 210		
Open	Nov. 2015	Oct. 2016	Sep. 2018	Oct. 2019		
Store sales (FY2019)	¥52.6 billion	¥31.1 billion	¥27.2billion	_		
	Life Style Park					
Project name	LaLa garden KAWAGUCHI	LaLa garden NAGAMACHI	LALA garden TSUKUBA	LaLaTerrace MINAMISENJU	LaLa terrace MUSASHIKOSUGI	
Location	Kawaguchi, Saitama	Sendai, Miyagi	Tsukuba, Ibaraki	Arakawa-ku, Tokyo	Kawasaki, Kanagawa	
Store floor space	≈ 27,000m ²	≈ 18,000m ²	≈ 22,000m ²	≈ 9,000m²	≈ 8,000m ²	
Number of stores	≈ 100	≈ 90	≈ 70	≈ 30	≈ 70	
Open	Nov. 2008	Oct. 2009	Mar. 2004	Apr. 2004	Apr. 2014	
-		1		1	1	

¥7.9 billion

¥8.5 billion

¥6.5 billion

¥9.6 billion

Store sales

(FY2019)

¥12.2 billion

Existing Projects Retail Facilities (Owned)

%Store sales are full-year FY2019 results before COVID-19 expansion.

	MITSUI OUTLET PARK (MOP)					
Project name	MITSUI OUTLET PARK YOKOHAMA BAYSIDE	MITSUI OUTLET PARK MARINE PIA KOBE	MITSUI OUTLET PARK TAMA MINAMI OSAWA	MITSUI OUTLET PARK MAKUHARI	MITSUI OUTLET PARK JAZZ DREAM NAGASHIMA	
Location	Yokohama, Kanagawa	Kobe, Hyogo	Hachioji, Tokyo	Chiba, Chiba	Kuwana, Mie	
Store floor space	≈ 27,000m²	≈ 23,000m ²	≈ 21,000m ²	≈ 23,000m ²	≈ 46,000m ²	
Number of stores	≈ 170	≈ 140 ≈ 120		≈ 140	≈ 300	
Open	Jun. 2020	Oct. 1999	Sep. 2000	Oct. 2000	Mar. 2002	
Store sales (FY2019)	_	¥16.7 billion	¥20.4 billion	¥22.7 billion	¥56.4 billion	
Project name	MITSUI OUTLET PARK SENDAI PORT	MITSUI OUTLET PARK SAPPORO KITAHIROSHIMA	MITSUI OUTLET PARK SHIGA RYUO	MITSUI OUTLET PARK KURASHIKI	MITSUI OUTLET PARK KISARAZU	
Location	Sendai, Miyagi	Kitahiroshima, Hokkaido	Gamo-gun, Shiga	Kurashiki, Okayama	Kisarazu, Chiba	
Store floor space	≈ 20,000m ²	≈ 30,000m ²	≈ 37,000m ²	≈ 20,000m ²	≈ 46,000m ²	
Number of stores	≈ 120	≈ 180	≈ 240	≈ 120	≈ 310	
Open	Sep. 2008	Apr. 2010	Jul. 2010	Dec. 2011	Apr. 2012	
Store sales (FY2019)	¥13.8 billion	¥26.5 billion	¥34.0 billion	¥13.2 billion	¥56.0 billion	

Project name	MITSUI OUTLET PARK HOKURIKU OYABE
Location	Oyabe, Toyama
Store floor space	≈ 26,000m ²
Number of stores	≈ 170
Open	Jul. 2015
Store sales (FY2019)	¥13.7 billion





COREDO Muromachi Terrace

	Urban Facilities					
Project name	COREDO Muromachi 1•2•3	COREDO Muromachi Terrace	COREDO Nihonbashi	Tokyo Midtown	Tokyo Midtown Hibiya	
Location	Chuo-ku, Tokyo	Chuo-ku, Tokyo	Chuo-ku, Tokyo	Minato-ku, Tokyo	Chiyoda-ku, Tokyo	
Store floor space	(total) ≈ 16,000m ²	≈ 6,000m²	≈ 9,000m²	≈ 21,000m ²		
Number of stores	(total) ≈ 90	≈ 30	≈ 50	≈ 130	≈ 60	
Open	COREDO1 Oct. 2010 COREDO2 • 3 Mar. 2014	Sep. 2019	Mar. 2004	Mar. 2007	Mar. 2018	
Store sales (FY2019)	_	_	_	_	_	

Existing Projects Office Buildings · Retail Facilities (Managed)

%Store sales are full-year FY2019 results before COVID-19 expansion.

	Office Building (Managed)					
	Minato-ku	Chiyoda-ku	Koto-ku			
Facility name	Akasaka Biz Tower	Garden Air Tower	Toyosu Center Building	Toyosu Center Building Annex	Toyosu ON Building	
Location	Minato-ku, Tokyo	Chiyoda-ku, Tokyo	Koto-ku, Tokyo	Koto-ku, Tokyo	Koto-ku, Tokyo	
Total floor space	≈ 187,000m ²	≈ 93,000m ²	≈ 100,000m ²	≈ 105,000m ²	≈ 104,000m ²	
Completion	Jan. 2008	Jan. 2003	Oct. 1992	Aug. 2006	Jul. 1992	

Retail Facilities (Managed)

Retail Fabilities (managed)						
	Regional Shopping Center			MITSUI OUTLET PARK (MOP)		
Project name	LaLaport IWATA	LaLaport таснікаwа тасніні	LaLaport SHIN MISATO	MITSUI OUTLET PARK OSAKA TSURUMI	MITSUI OUTLET PARK IRUMA	
Location	Iwata, Shizuoka	Tachikawa, Tokyo	Misato,Saitama	Osaka, Osaka	Iruma, Saitama	
Store floor space	≈ 50,000m ²	≈ 60,000m ²	≈ 59,000m ²	≈ 9,000m ²	≈ 32,000m ²	
Number of stores	≈ 180	≈ 250	≈ 180	≈ 70	≈ 210	
Open	Jun. 2009	Dec. 2015	Sep. 2009	Mar. 1995	Apr. 2008	
Store sales (FY2019)	¥22.5 billion	¥30.9 billion	¥27.5 billion	¥7.8 billion	¥34.6 billion	

Life Style Park

Project name	LaLagargen KASUKABE	Stellar Town			
Location	Kasukabe, Saitama	Saitama, Saitama			
Store floor space	≈ 23,000m ²	≈ 54,000m ²			
Number of stores	≈ 90	≈ 110			
Open	Nov. 2007	Apr. 2004			
Store sales (FY2019)	¥11.9 billion	¥11.0 billion			

Existing Projects Global

	North America					
Facility name	1251 Avenue of the Americas Building	527 Madison Avenue	Homer Building	1200 17 th Street	Water Front Corporate CenterⅢ	
Location	N.Y.	N.Y.	Washington D.C.	Washington D.C.	New Jersey	
Total floor space	≈ 215,000m ²	≈ 20,000m ²	≈ 46,000m ²	≈ 22,000m ²	≈ 54,000m ²	
Completion	(Acquired in) 1986	(Acquired in) 2008	(Acquired in) 2012	Sep. 2014	(Acquired in) 2016	

	North America			
Facility name	270 Brannan	55 Hudson Yards		
Location	San Francisco	N.Y.		
Total floor space	≈ 20,000m ²	≈ 118,000m ²		
Completion	Feb. 2016	Oct. 2018		

		Europe						
Facility name	5 Hanover Square	8-10 Moorgate	1 Angel Court	2 Television Centre				
Loation	London	London	London	London				
Total floor space	≈ 8,000m ²	≈ 17,000m ²	≈ 45,000m ²	≈ 55,000m ²				
Completion	Mar. 2012	May 2014	Feb. 2017	Nov. 2018				

Existing Projects Global

	Asia		
	COTLETIPARIX		
Project name	MITSUI OUTLET PARK KLIA SEPANG	MITSUI OUTLET PARK LINKOU	MITSUI OUTLET PARK TAICHUNG PORT
Location	KLIA	New Taipei City	Taichung City
Store floor space	≈ 34,000m ²	≈ 45,000m²	≈ 35,000m ²
Open	May 2015	Jan. 2016	Dec. 2018

Major New Projects (to be completed in and after FY2020)

*Details of project may change in the future. Some project names are tentative.

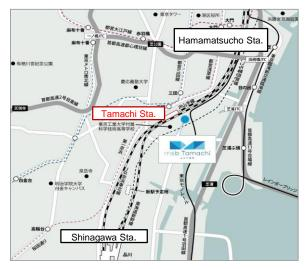
BUNKYO GARDEN GATETOWER



Location	Bunkyo-ku,Tokyo
Main use	Office, retail, residence
Site area	9,300m ²
Total floor space	94,700m ²
Share	Jointly owned
Start of construction	Sep. 2017
Completion	Apr. 2020



msb Tamachi

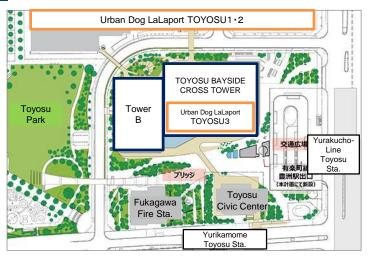




Building	Tamachi Station Tower S	PULLMAN Tokyo Tamachi	Tamachi Station Tower N	Social Services Facility
Location	Minato-ku		ı, Tokyo	
Main use	Office, retail	Hotel	Office, retail, etc.	Child-care support facility
Site area	11,600m ²		13,200m ²	3,000m ²
Total floor space	136,600m ²	13,400m ²	152,300m ²	6,800m ²
Share	re Jointly owned		—	_
Start of Construction	Oct. 2015		Aug. 2017	—
Completion/Open	May 2018	Oct. 2018	Jul. 2020	_



TOYOSU BAYSIDE CROSS



Building	TOYOSU BAYSIDE CROSS TOWER	Tower B	
Location	Koto-ku, Tokyo		
Main use	Office, retail, hotel, etc.	Office	
Site area	27,800m ²		
Total floor space	184,800m ²	75,000m ²	
Share	Jointly	owned	
Start of construction	Dec. 2016	Jan. 2018	
Completion	Mar. 2020	Oct. 2020	



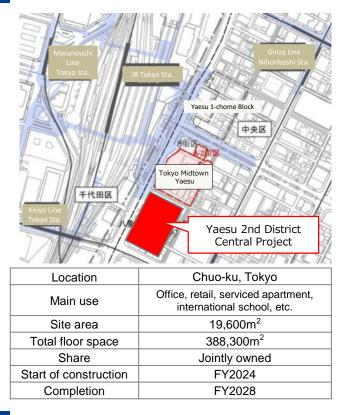
Tokyo Midtown Yaesu



Location	Chuo-ku, Tokyo
Main use	Office, retail, hotel, elementary school
	etc.
Site area	13,400m ²
Total floor space	289,800m ²
Share	Jointly owned
Start of construction	Dec. 2018
Completion	Aug. 2022

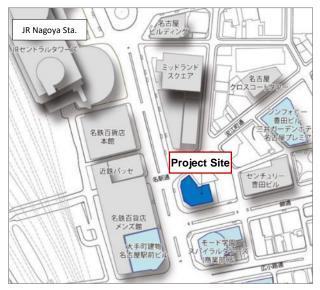


Yaesu 2nd District Central Project





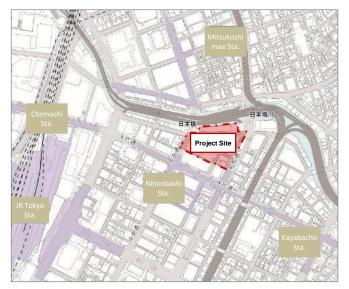
Nagoya Mitsui North Building



Location	Nagoya, Aichi
Main use	Office, retail
Site area	2,200m ²
Total floor space	29,500m ²
Share	100%
Start of construction	Jun. 2018
Completion	Jan. 2021



Nihonbashi 1-Chome Central District Project



Location	Chuo-ku, Tokyo
Main use	Office, retail, hotel, residence etc.
Site area	19,000m ²
Total floor space	380,300m ²
Share	Jointly owned
Start of construction	FY2021
Completion	FY2025



TAMACHI M-SQUARE Garden



Location	Minato-ku, Tokyo
Main use	Office
Site area	1,800m ²
Total floor space	9,900m ²
Share	_
Start of construction	Aug. 2021
Completion	Oct. 2022



LaLaport AICHI TOGO

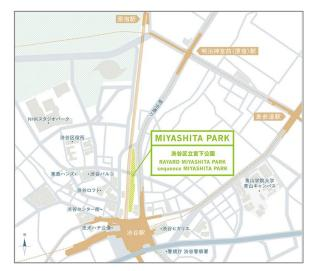


Location	Aichi-gun, Aichi
Main use	Retail
Site area	89,000m ²
Store floor space	63,900m ²
Share	100%
Start of construction	Mar. 2019
Open	Sep. 2020



RAYARD MIYASHITA PARK

Retail Facilities

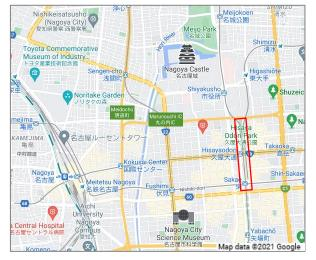


	-
Location	Shibuya-ku, Tokyo
Main use	Retail
Site area	10,700m ²
Store floor space	—
Share	100%
Start of construction	_
Open	Jul. 2020



RAYARD Hisaya-odori Park

Retail Facilities



Nagoya, Aichi
Retail
54,000m ²
7,200m ²
100%
—
Sep. 2020



LaLaport FUKUOKA

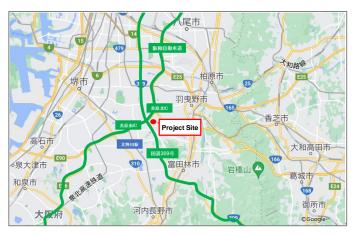
Retail Facilities



Location	Fukuoka, Fukuoka
Main use	Retail
Site area	86,600m ²
Store floor space	—
Share	Jointly owned
Start of construction	Nov. 2020
Open	Apr. 2022



LaLaport SAKAI





Location	Sakai, Osaka
Main use	Retail
Site area	74,300m ²
Store floor space	56,200m ²
Share	100%
Start of construction	May 2021
Open	Autumn 2022

Retail Facilities

Osaka Kadoma Project





Location	Kadoma, Osaka
Main use	Retail
Site area	116,700m ²
Store floor space	66,300m [*]
Share	100%
Start of construction	Oct. 2021
Open	Spring 2023

50 Hudson Yards Project



Location	50 Hudson Yards, New York
Main use	Office, retail
Site area	69,000sqft / 6,400m ²
Total floor space	2,842,000sqft / 264,000m ²
Share	Approx.90%
Start of construction	2017
Completion	2022



Innovation Square Phase II





Location	Northern Avenue, Boston, Massachusetts
Main use	Laboratory, office
Site area	98,000sqft / 9,100m ²
Total floor space	306,000sqft / 28,400m ²
Share	Jointly owned
Start of construction	2020
Completion	Winter 2021

Global

Global

Brannan Square



Location	Brannan Street, San Francisco, CA
Main use	Offices, retail
Site area	195,000sqft / 18,000m ²
Total floor space	1,203,000sqft / 112,000m ²
Share	Jointly owned
Start of construction	2021
Completion	First half of 2023



Global

Global

Ecoworld 30 Project

New Town New Town Suburbs Suburbs To Total Tot



Location	Bangalore, Karnataka, India
Main use	Office
Site area	883,000sqft / 82,000m ²
Total floor space	4,585,000sqft / 426,400m ²
Share	50%
Start of construction	2020-
Completion	2023-

White City Place (Gateway Central)



Location	201 Wood Lane, White City, London
Main use	Offices, retail
Site area	56,000sqft / 5,000m ² *
Total floor space	350,000sqft / 32,500m ²
Share	Jointly owned
Start of construction	Sep. 2020
Completion	End of 2022

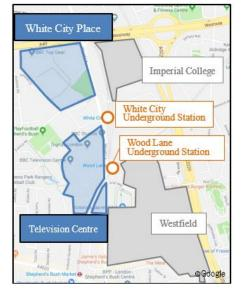


* Including the Gateway West Building

Television Centre Redevelopment Project (One Wood Crescent)

Global

Global



* Sec.	A STATE
In the second se	

Location	Television Centre, London W12
Main use	Offices, retail
Site area	20,000sqft / 1,900m ²
Total floor space	175,000sqft / 16,300m ²
Share	Jointly owned
Start of construction	Mar. 2021
Completion	First half of 2023

Mission Rock Phase I



Location	Mission Rock, San Francisco, CA
Main use	Laboratory, office, retail,
	rental housing
Site area	140,000sqft / 13,000m ²
Total floor space	1,300,000sqft / 121,000m ²
Share	Jointly owned
Start of construction	2020
Completion	2023



Torrey View





Location	11202 El Camino Real San Diego, CA 92130
Main use	Laboratory, offices
Site area	430,000sqft / 40,000m ²
Total floor space	450,000sqft / 41,800m ²
Share	Jointly owned
Start of construction	Winter 2021
Completion	2023

Global

Global

As of November 5, 2021

MITSUI OUTLET PARK TAINAN

Global Retail Facilities





Location	Tainan City, Taiwan
Main use	Retail
Site area	80,000m ² *
Store floor space	45,000m ² *
Share	100%
Start of construction	2020-
Open	2022-

* Site area or Store floor space is the total of the first and second phases

LaLaport TAICHUNG

Global Retai

Retail Facilities



Location	Taichung City, Taiwan
Main use	Retail
Site area	43,000m ²
Store floor space	68,000m ²
Share	100%
Start of construction	Jun. 2020
Open	Autumn 2022



LaLaport Kuala Lumpur

Global Retail Facilities



Location	Kuala Lumpur, Malaysia
Main use	Retail
Site area	78,500m ² *
Store floor space	82,600m ²
Share	50%
Start of construction	Jun. 2017
Open	2022

* Entire project of BBCC



LaLaport SHANGHAI JINQIAO

Global Retail Facilities





Location	738 Xinjinqiao Road, Pudong New District, Shanghai
Main use	Retail
Site area	43,000m ²
Store floor space	55,000m ²
Start of construction	Mar. 2017
Open	Apr. 2021

LaLa station SHANGHAI LIANHUA ROAD

Global

Retail Facilities (Managed)



Location	Minhang District, Shanghai, China
Main use	Retail
Site area	17,600m ²
Store floor space	16,500m ²
Start of construction	Nov. 2017
Open	2021



LaLaport NANGANG

Global Retail Facilities (Managed)



Location	Taipei City, Taiwan
Main use	Retail
Site area	41,500m ²
Store floor space	70,000m ²
Start of construction	May 2019
Open	2023

